## Pella Global Generations Fund - Class B

Fund Factsheet – 30 April 2022

# **OBJECTIVE**

Pella aims to beat the Market on all the following measures: (i) Returns - deliver greater returns than the Market; (ii) Volatility - target lower volatility of returns than the Market; (iii) Sustainability - superior Environmental, Social & Governance to the Market.

#### INVESTMENT APPROACH

Pella seeks to construct a portfolio with a superior growth/valuation relationship and quality to the Market. To do this Pella targets companies that are growing, trading on attractive valuations, generate strong returns on capital, and have strong ESG credentials.

The stocks are combined using Pella's Segmentation Strategy that divides each position and the portfolio into one of three segments: Core, Cyclical, and Innovation. Segment specific rules are combined with portfolio-level rules and limits to ensure the portfolio remains within its risk budget while simultaneously seeking solid returns.

## SUSTAINABILITY APPROACH

Pella combines ESG requirements with a negative screen and carbon intensity targets. This is delivered using proprietary and external research and applying quantitative screens and qualitative research. Pella participates in all its investments shareholder votes and takes an active approach to improve its investments' ESG credentials.

#### RISK MANAGEMENT

Risk management is applied at the stock and portfolio level. Pella targets liquid investments with minimal debt, strong ESG credentials, and are not facing structural headwinds. The portfolio is intentionally diversified with several exposure limits and a risk budget that is defined by Pella's Segmentation Strategy.

#### Pella is a signatory of





# FINANCIAL RETURNS NET OF ALL FEES (1)

	FUND	BENCHMARK	RELATIVE
1-month	-3.1%	-2.8%	-0.3%

(1) Performance returns are net of fees and assume reinvestment of distributions. Actual investor performance may differ due to the investment date, date of reinvestment of income distributions, and withholding tax applied to income distributions. Past performance is not indicative of future performance.

## TOP 3 CONTRIBUTORS & DETRACTORS

Тор 3	Bottom 3	
Amazon.com <sup>(1)</sup>	Amedisys.	
Dollar General	Coinbase Global	
Weyerhaeuser	RingCentral	

<sup>(1)</sup> Not owning Amazon was a materially large positive contributor

## FUND TOP TEN HOLDINGS (1)

ASML	Flow Traders
Cigna Corp.	Microsoft
CME Group	Nutrien Ltd.
Deutsche Börse	Thermo Fisher Scientific
Dollar General	UnitedHealth Group

<sup>(1)</sup> Alphabetical order

### **KEY INFORMATION**

Portfolio Manager	Jordan Cvetanovski	
Inception date	1-January-2022	
Price (NAV)	1.064	
Buy/Sell spread	+0.25% /-0.25%	
Minimum	\$25,000	
Pricing frequency	Daily	
Distribution frequency	Annual	
Base fee	0.65%	
Performance fee	15% above Benchmark	
Benchmark	MSCI ACWI (A\$, net)	
APIR code	PIM5678AU	





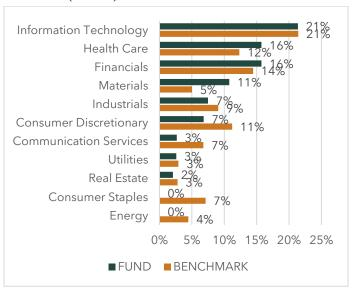
\*MSCI ESG rating of the Pella Global Generations Fund



### **FUND ASSET ALLOCATION**

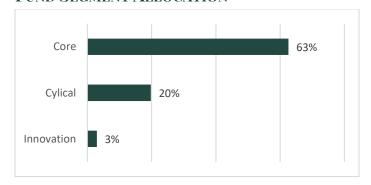
Equities	85%
Developed Markets	80%
United States	46%
Europe	29%
Japan & Korea	2%
Emerging Markets	5%
Asia ex-Japan & Korea	3%
Latin America	2%
Cash	15%

# SECTOR (GICS) ALLOCATION

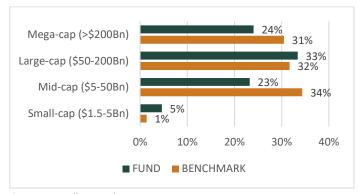


Source - Pella Funds Management

## **FUND SEGMENT ALLOCATION**

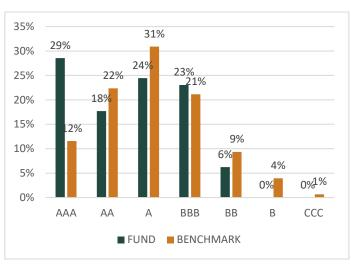


### MARKET-CAP ALLOCATION



Source - Pella Funds Management

#### MSCI ESG RATING DISTRIBUTION



Source - Pella Funds Management and MSCI

### **CARBON INTENSITY**

	FUND	BENCHMARK
CO <sub>2</sub> to sales <sup>(1)</sup>	74	167
CO <sub>2</sub> to EV <sup>(2)</sup>	26	56

Source - Pella Funds Management

- (1) Tonnes (mils) of CO<sub>2</sub> (scope 1 and 2) per US\$m of sales.
- (2) Tonnes (mils) of CO<sub>2</sub> (scope 1 and 2) per US\$m of EV

This document has been prepared by Pella Funds Management. ("Pella") and issued by The Trust Company (RE Services) Limited ABN 45 003 278 831, AFSL 235 150 ("Perpetual") as the Responsible Entity and issuer of units in the Funds. It is general information only and is not intended to provide you with financial advice, and has been prepared without taking into account your objectives, financial situation or needs. You should consider the product disclosure statement (PDS), prior to making any investment decisions. If you require financial advice that takes into account your personal objectives, financial situation or needs, you should consult your licenced or authorised financial advisor. The PDS and Target Market Determination can be obtained at (www.pellafunds.com). All information, data and statistics in this document are current as at the date of this document unless otherwise specified. While care has been taken in the preparation of this document, none of Pella Funds Management or Perpetual nor any of its related bodies corporate, or their directors, partners, employees or agents, make any representation or warranty as to the accuracy, currency or completeness of any statement, data or value included in this document. To the maximum extent permitted by law, Pella and Perpetual and its related bodies corporate, and their directors, partners, employees and agents, expressly disclaim any liability which may arise out of the provision to, or use by, any person of this document. Past performance is not indicative of future performance.

