#### Pellafunds.com



### **Pella Global Generations Fund**

The Fund's objective is to beat the market across returns, volatility, and sustainability.

# **Investment Approach**

Invest in cash generative, growing companies trading on attractive valuations and adhering to sustainability criteria. The companies are combined using Pella's segmentation strategy. This strategy was established by Jordan in 2005, and funds managed by Jordan have consistently outperformed <sup>(1)</sup> their benchmarks <sup>(2)</sup> across different market conditions.

- (1) Past performance is not indicative of future performance.
- (2) Europe = Stoxx 600 (Reinvested net dividends); Australia = MSCI ACWI (A\$, net)

#### Sustainability

Pella combines ESG requirements with a negative screen and carbon intensity targets. Pella participates in all its investments' shareholder votes and takes an active approach to improve its investments' ESG credentials.

Performance (%), net of fees and expenses

	Fund	Benchmark	Relative
1 month	1.0%	2.7%	-1.7%
Financial year to date	7.8%	13.9%	-6.0%
1 year	23.0%	29.5%	-6.5%
2 years - p.a.	21.7%	25.4%	-3.7%
Since inception – p.a.	10.2%	11.2%	-1.1%

## Value of \$10,000 invested at inception



Returns are net of fees and assume reinvestment of distributions. Actual investor performance may differ due to the investment date, date of reinvestment of income distributions, and withholding tax applied to income distributions. Past performance is not indicative of future performance.

CIO & PM Jordan Cvetanovski

**Price (NAV)** \$1.52

Benchmark MSCI ACWI (net, AUD) (1)

Management Fee 0.65%

Performance Fee 15% on outperformance

 Buy/Sell Spread
 +0.25/-0.25

 Minimum
 A\$25,000

 Distribution
 Annual

 APIR Code
 PIM5678AU

(1) The fund's investable universe differs to the benchmark and may have a different return and risk profile to the benchmark. The fund's negative screen excludes several activities that are included in the benchmark such as fossil fuel mining; transportation; weapons; alcohol; casinos; and companies rated CCC by MSCI. The fund can invest in companies that are not in the benchmark if those companies satisfy the fund's liquidity requirements.

Top & Bottom Performance Contributors

Top 3 – Latest Month	Return	Contribution
TSMC	13%	0.50%
Midea	15%	0.43%
Amazon	11%	0.39%
Bottom 3 – Latest Month		
UnitedHealth Group	-12%	-0.64%
Novo Nordisk	-15%	-0.61%
Ashtead Group	-14%	-0.29%

**Geographic & Asset Allocation** 

Asset Class	Fund	Benchmark
<b>Developed Markets</b>	78%	90%
United States	45%	65%
Europe	29%	13%
Japan	0%	5%
Others	4%	7%
<b>Emerging Markets</b>	15%	10%
Emerging Asia	15%	8%
Latin America	0%	0%
Others	0%	2%
Cash	7%	0%

Source - Pella Funds Management

## **Distributions** \*

Year	Cents per unit	Distribution yield*
30 June 2024	6.19	4.1%
* Annualised yield at month end unit price (NAV)		

**Key Risk Measures** 

noy modeano		
	Fund	Benchmark
Volatility of returns (2)	12.8%	12.9%
Beta	0.96	
Tracking error	5.4%	
Active share	84.9%	

Source – Pella Funds Management using MSCI ESG data, Bloomberg (2) Volatility of daily returns, annualised

**Platform Availability** 

Name	
BT Panorama	✓
HUB24	✓
Macquarie Wrap	✓
MyNorth	✓
Netwealth	✓
Online Direct Application	✓
Praemium/Powerwrap	✓

Source - Pella Funds Management

Target Market Determination - this fund is appropriate for investors with "High" and "Very High" risk and return profiles. A suitable investor for this fund is prepared to accept high risk in the pursuit of capital growth with a medium to long investment timeframe. Investors should refer to the <a href="https://example.com/market-number



#### Pellafunds.com

**Currency Exposure** 

Currency	Direct	Exposure
USD	55%	55%
EUR	14%	14%
GBP	9%	9%
HKD	8%	8%
DKK	6%	6%
AUD	2%	2%
SEK	2%	2%
CHF	2%	2%

Source - Pella Funds Management

Sector (GICS) Allocation

Sector	Fund	Benchmark
Financials	24%	17%
Information Technology	21%	26%
Health Care	18%	10%
Industrials	16%	10%
Consumer Discretionary	10%	11%
Materials	3%	3%
Communication Services	0%	8%
Consumer Staples	0%	6%
Utilities	0%	2%
Real Estate	0%	2%
Energy	0%	4%
Cash	7%	0%

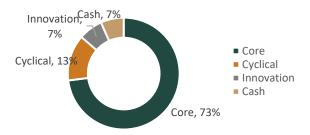
Source - Pella Funds Management

**Top Ten Holdings** 

rop ren Holdings		
Company	Sector	Country
3i Group	Financials	UK
AIA Group	Financials	China
Amazon	Consumer Discretionary	USA
ASML	Information Technology	Netherlands
Marsh & McLennan	Financials	USA
Microsoft	Information Technology	USA
NVIDIA	Information Technology	USA
Schneider Electric	Industrials	France
TSMC	Information Technology	Taiwan
UnitedHealth Group	Health Care	USA
Course Pollo Funda Managament		

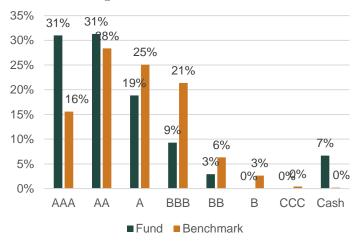
Source - Pella Funds Management

# **Fund Segment Allocation**



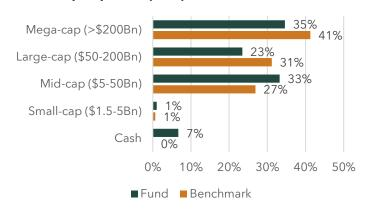
Source - Pella Funds Management

# **MSCI ESG Rating Distribution**



Source - Pella, using MSCI ESG data

# Market-Cap Exposure (USD)



Source - Pella Funds Management













## **Important Information**

This document has been prepared by Pella Funds Management. ("Pella") and issued by The Trust Company (RE Services) Limited ABN 45 003 278 831, AFSL 235 150 ("Perpetual") as the Responsible Entity and issuer of units in the Pella Global Generation Fund. It is general information only and is not intended to provide you with financial advice and has been prepared without taking into account your objectives, financial situation or needs. You should consider the product disclosure statement (PDS), prior to making any investment decisions. If you require financial advice that takes into account your personal objectives, financial situation or needs, you should consult your licenced or authorised financial advisor. The PDS and Target Market Determination can be obtained at (www.pellafunds.com). All information, data and statistics in this document are current as at the date of this document unless otherwise specified. While care has been taken in the preparation of this document, none of Pella Funds Management or Perpetual nor any of its related bodies corporate, or their directors, partners, employees or agents, make any representation or warranty as to the accuracy, currency or completeness of any statement, data or value included in this document. To the maximum extent permitted by law, Pella and Perpetual and its related bodies corporate, and their directors, partners, employees and agents, expressly disclaim any liability which may arise out of the provision to, or use by, any person of this document. Past performance is not indicative of future performance.

Investors should refer to Pella's Sustainability Disclosure for further information on the Fund's sustainability strategy.

Email: enquiries@pellafunds.com T: +61 (02) 9188 1500